For Residential and Commercial Applications

Series

Double Pantry 4" Deck Mount with Swivel Base Faucet

Sizes:

4" Deck Mount Pantry Faucets with 6" to 18" Swing Nozzle

Features & Benefits:

- Swing Nozzle stream regulator outlet
- 1/2" NPT Female Eccentric Flange
- Lever Handles with HOT & COLD Indexes
- Compression cartridges with spring checks
- Adjustable centers from 3-3/4" to 4-1/4"
- With free flow outlet aerator
- Warranty 3 Years

Product Compliance:

California Proposition 65

Performance Data:

Pressure: 20- 125 PSI Temperature: 40°F to 140°F

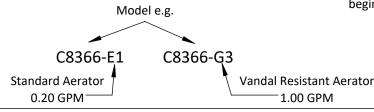
Aerators:

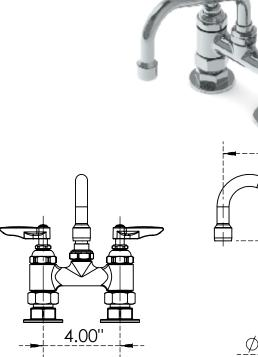
Standard Aerator	Suffix	Vandal Resistant Aerator	Suffix
0.20 GPM	E1	0.35 GPM	G1
□0.50 GPM	E2	0.50 GPM	G2
□1.00 GPM	E3	□1.00 GPM	G3
□1.50 GPM	E4	□ 1.50 GPM	G4
□1.80 GPM	E5		
2.20 GPM	E6	Vandal Resistant	

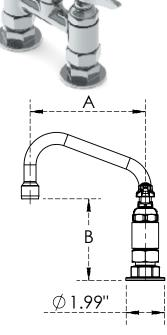
		Lai
Laminar Flow		□0.3
Outlet	Suffix	□0.5
0.50 GPM	F1	□ 1.0
□ 1.50 GPM	F2	

 Vandal Resistant Laminar Flow	Suffix
 □ 1.50 GPM	G4
 □ 1.00 GPM	G3
0.50 GPM	G2
 □0.35 GPM	G1

Outlet	
□0.35 GPM	H1
□0.50 GPM	H2
□ 1.00 GPM	H3
□ 1.50 GPM	H4







C8366 Series

Dimensions - Weights

MODEL	Main	Body	DIMENSIONS				WEIGHT		
	Faucet	Swivel	Body Center		Swivel Nozzle		Length B		
	Body	Nozzle	Ho	Holes Length A		Length A		SUL D	
			in	mm	in	mm	in	mm	lbs.
C8366	C8277.50	C8179	4"	102	6"	152	4.25"	108	4.43
C8367	C8277.50	C8180	4"	102	8"	203	5"	127	4.49
C8368	C8277.50	C8181	4"	102	10"	254	5.76"	146	4.57
C8369	C8277.50	C8145	4"	102	12"	305	6.51"	165	4.68
C8370	C8277.50	C8217	4"	102	14"	356	7.62"	184	4.72
C8371	C8277.50	C8182	4"	102	18"	457	8.77"	223	4.84

NOTICE

The information contained herein is not intended to replace the full product installation and safety information available or the experience of a trained product installer. You are required to thoroughly read all installation instructions and product safety information before beginning the installation of this product.



US & Canada :- +1-678 666 2001

Krome product Specifications in U.S. customary units and metric are approximate and are provided for reference only. For precise measurements, please contact Krome Technical Service. Krome reserves the right to change or modify product design, construction, specifications, or materials without prior notice and without incurring any obligation to make such changes and modifications on Krome products previously or subsequently sold. For most updated specification sheet, go to www.aluids.com

Revision: